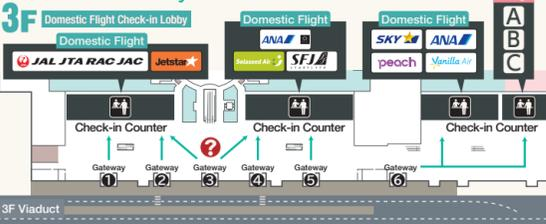


● Access Map around the airport

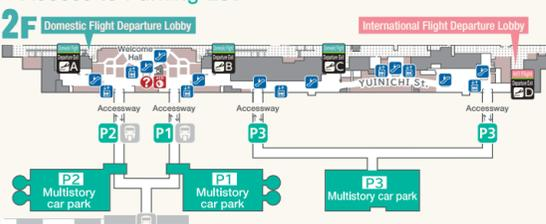


Expected Time (by car) to Naha Airport
 About 15 min. from Kokusai Street/ Tomigusuku/ Nakachi IC to Naha Airport.
 About 30 min. from Naha IC. About 40 min. from Shurijo Castle Park.
 * Times shown above are average during time of light traffic and provided as reference. Please allow yourself extra time in case of traffic jam, especially when moving in Naha City.

● Guide map around Domestic Flight 3F Viaduct Gateway



● Access to Parking Lot



P Parking Lot

| | | | |
|------------------|---|--------------|--|
| Open hour | 6:00 - 24:00 (18 hr) * Open hour may change due to the flight situations. | | |
| Parking Capacity | Multistory Parking Lot (P1) | Space: 621 | |
| | Multistory Parking Lot (P2) | Space: 625 | |
| | Multistory Parking Lot (P3) | Space: 1,226 | |

● Parking Fee

| Multistory Parking Lot (P1, P2, P3) | | | |
|-------------------------------------|---------|------------------|-----------|
| First 30 min. | Free | 6.5 hr. - 24 hr. | JPY 1,500 |
| 30 min. - 1 hr. | JPY 350 | Every 24 hr. | JPY 1,500 |
| Every 30 min. | JPY 100 | | |

* Please contact (☎ 098-858-7626) the Parking Lot Office for more information.
 Please contact (☎ 0120-950-234) if you are calling from outside the prefecture using a mobile phone.



150, Kagamizu, Naha, Okinawa, 901-0142 http://www.naha-airport.co.jp
 [Information] TEL 098-840-1179



The data listed here is based on the information as of Mar. 2019 and may possibly change in the future. Issued in Mar. 2019

Transportation

Route by monorail

● Route for monorail station



Naha Airport Sta.

● Fee Starting fare: 230 JPY, Maximum: 330 JPY
 * Above is the fee for adults

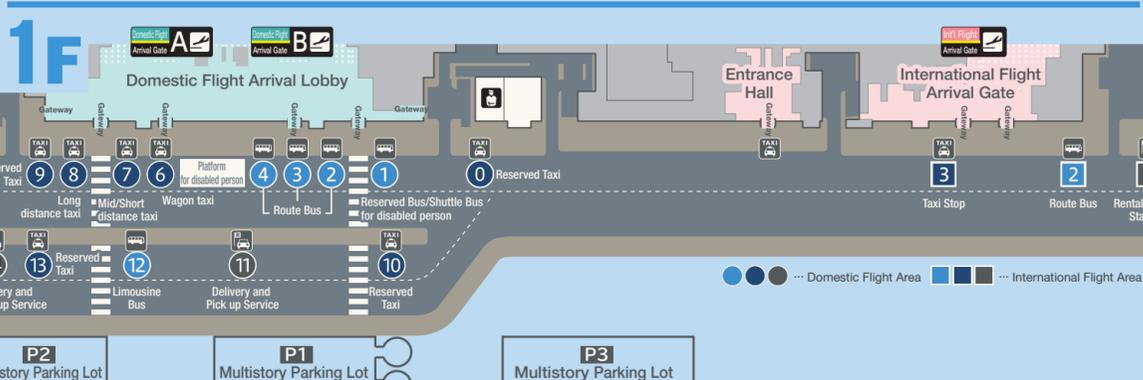
Please visit our website at "Okinawa City Monorail" for more details
<https://www.yui-rail.co.jp/>

● Travel Section From Naha Airport Station to Shuri Station (12.9 km/Expected time=27 min.)



Directly connected to Naha Bus Terminal

Route by bus/ taxi



Bus Stop

| | |
|---|---|
| 1 | • Bus for disabled person • Reserved Bus • Shuttle Bus |
| 2 | • No.111/Highway Express Bus • No.117/Highway Express Bus (Direct to Churaumi Aquarium) |
| 3 | • No.23/Gushikawa Line • No. 120/Nagonishi-Airport Line • No. 26/Ginowan-Airport Line • No. 123/Ishikawa-Airport Line • No. 99/Ameku-Shintoshin Line • No. 125/Futenma-Airport Line • No.113/Gushikawa-Airport Line |
| 4 | • No. 152/AEON Mall Okinawa Rycome (Highway) Line • No. 95/Airport-Ashibina Line |

Taxi Stop

| | | | |
|---|---|--------------------|--|
| 7 | 3 | Mid/Short distance | • Naha City • Urasoe City • Ginowan City • Nishihara Town • Nakagusuku Village • South Area |
| 8 | 3 | Long distance | • The up north side of the Central Area from Chatan Town and Kitanakagusuku Village • North Area |

To Naha Bus Terminal/ by Taxi

Expected Time: about 15 min. Fee: about 1,000 JPY

* The fee and time shown above is only an average estimation, and may change due to time or road conditions.

▶ Airport Limousine Bus

Domestic Flight: 1F
 Convenient Limousine Bus that goes straight to the hotel
 ☎ 098-869-3301 (11:00 - 19:00)

▶ Naha Bus Information Center

Domestic Flight: 1F
 Information on one-day ticket, bus tours, bus routes, and other services.
 ☎ 098-840-1613 (9:00 - 18:00)

Facility Guide

To customers with children/with disability

Accessible Restroom

Domestic Flight: 1F, 2F, 3F, 4F
 International Flight: 1F, 2F, 3F, 4F

Restroom that provides special toilet seat for disabled person and ostomate support.



Multipurpose Restroom (Ostomate)

Domestic Flight: 1F, 2F, 3F
 International Flight: 1F, 2F, 3F



Resting Room

Domestic Flight: 1F ☎ 098-840-1179
 International Flight: 1F ☎ 098-840-1350
 Reception/Information

Barrier-free Tour Center

Domestic Flight: 1F ☎ 098-858-7760

Baby carriages and wheelchairs are available free of charge at the check-in lobby on 3F or at each airline center. Also, toilet for assisting dogs are set at the south side of domestic terminal 1F and the side of international terminal 1F. Please dial the above number for assistance.



Nursing Room

Domestic Flight: 1F, Inside of 2F Gate, 3F
 International Flight: 1F, Inside of 2F Gate, 3F

It is available at each restroom on 1F, 2F, and 3F. It also has baby bed and milk formulating unit. Unisex nursing room is also available.



Others Services * Due to flight situations, there may be changes in duty hours.

Information

Domestic Flight: 1F, 2F, 3F ☎ 098-840-1179
 7:30 - 23:30
 International Flight: 1F, 3F ☎ 098-840-1350
 8:00 - 21:00



Airline Tour Desk

Domestic Flight: 1F

For those using ANA Sky Holiday Tour, please sign-out at the tour desk in the baggage claim area before exiting the arrival gate.

Coin Operated Locker

Domestic Flight: 1F, 2F, 3F
 International Flight: 1F, 2F, 3F
 ☎ 098-840-1179 (information in case of malfunction)
 Expiration date: 3 days

We have L/M size coin lockers in the building. All time-limited coin lockers will charge extra fee after 12:00am each day no matter when you start using.

Coin Operated Massage Chairs

Domestic Flight: 2F (inside the gate)
 International Flight: 2F

Free Power Outlets

Domestic Flight: 2F
 International Flight: 1F, 2F, 3F

Prayer Room

International Flight: 4F ☎ 098-840-1350
 7:00 - 22:00

A Japanese-style prayer room on the 4F of the international terminal is open to anyone looking for a quiet space to pray regardless of their religion.



Coin Operated PC

Domestic Flight: 1F, 2F
 International Flight: 1F, 2F



Bank/Police Box * Due to flight situations, there may be changes in business hours.

ATM/Cash Services

| | |
|---|--------------------------|
| Domestic Flight: 2F | International Flight: 1F |
| <ul style="list-style-type: none"> Okinawa Bank <Weekdays> 7:00 - 22:00 (Domestic Flight Area) 8:00 - 22:00 (International Flight Area) <Sat, Sun, holidays> 8:00 - 21:00 (Domestic Flight Area) 8:00 - 22:00 (International Flight Area) Okinawa Kaiho Bank <Weekdays> 7:00 - 22:00 <Sat, Sun, holidays> 8:00 - 21:00 Ryukyu Bank <Weekdays> 7:00 - 22:00 <Sat, Sun, holidays> 8:00 - 21:00 Koza Shinkin Bank <Weekdays> 7:00 - 22:00 <Sat & holidays> 7:00 - 21:00 <Sundays> 8:00 - 21:00 Japan Post Bank <Weekdays> 7:00 - 22:00 <Sat, Sun, holidays> 8:00 - 21:00 JA Okinawa <Weekdays> 7:00 - 22:00 <Sat, Sun, holidays> 8:00 - 21:00 Seven Bank <Weekdays> 6:00 - 24:00 (Domestic Flight Area) 7:00 - 22:00 (International Flight Area) Aeon Bank <Weekdays> 6:00 - 24:00 <Sat, Sun, holidays> 6:00 - 24:00 | |

Ryukyu Bank

Domestic Flight: 1F ☎ 098-857-6898 (Counter)
 Weekdays 9:00 - 16:00 (Sat, Sun, holidays/ Closed)
 ATM inside the store <Weekdays> 7:00 - 22:00 <Sat, Sun, holidays> 8:00 - 21:00

Currency Exchange/ Interpretation

International Flight: 1F ☎ 098-891-8880
 9:00 - 21:00 Tisco Japan, Inc.

Foreign Currency Exchange, overseas remittance, overseas (domestic) traveling insurance, Wi-Fi rental, domestic SIM card service.

Police Box

Domestic Flight: 1F International Flight: 1F
 ☎ 098-850-0110 (Domestic Flight Area)

Automatic Foreign Currency Exchanging Machine

Domestic Flight: 1F ☎ 7:00 - 23:00

11 foreign currencies banknote can be exchanged into Japanese Yen. Corresponding currency: U.S. dollars, Euro, British pounds, Australian dollars, RMB, Korean won, Taiwan NT, HKD, Singapore dollars, Canada dollars, and bahts.

Home Delivery Service

Domestic Flight: 1F
 • OAS Airline ☎ 0570-200-000 0120-01-9625 050-3786-3333
 • Sagawa Express ☎ 9:00 - 19:00 ☎ 080-3930-9851
 • Yamato Transport ☎ 7:30 - 20:00 ☎ 0570-200-000 0120-01-9625 050-3786-3333

Keikyu/Tokyo Monorail Ticket Vending Machine

Domestic Flight: 2F (inside the gate)



Lounge Hana

Domestic Flight: 1F ☎ 098-840-1179
 8:00 - 20:00
 Fee: 1,200 JPY (adult) (tax not included)

Special Lounge/ Paid Lounge A/B

Domestic Flight: • Deigo/ Seats: 26 (Domestic Flight Area 2F departure lobby ANA side) • Yuu/ Seats: 24 (Domestic Flight Area 2F departure lobby JAL side) • Meeting room A, B/ Seats: 30 (Domestic Flight Area 1F arrival lobby ANA side) International Flight: • Paid Lounge A, B/ Seats: 28 (International Flight Area 1F arrival) • 7:00 - 21:00 (Domestic Flight Area), 8:30 - 20:30 (International Flight Area)
 Reservation/Information ☎ 098-840-1179 (Domestic Flight Area) ☎ 098-840-1350 (International Flight Area)
 Special room to welcome the guests from inside/outside of the prefecture or overseas.

English

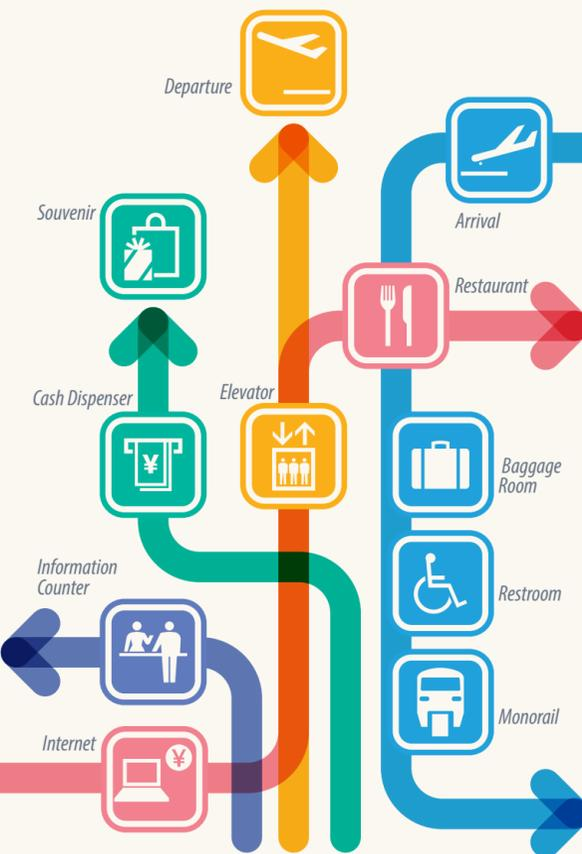


Domestic Flight Area
 International Flight Area

Naha Airport Passenger Terminal Building

Floor Guide Map

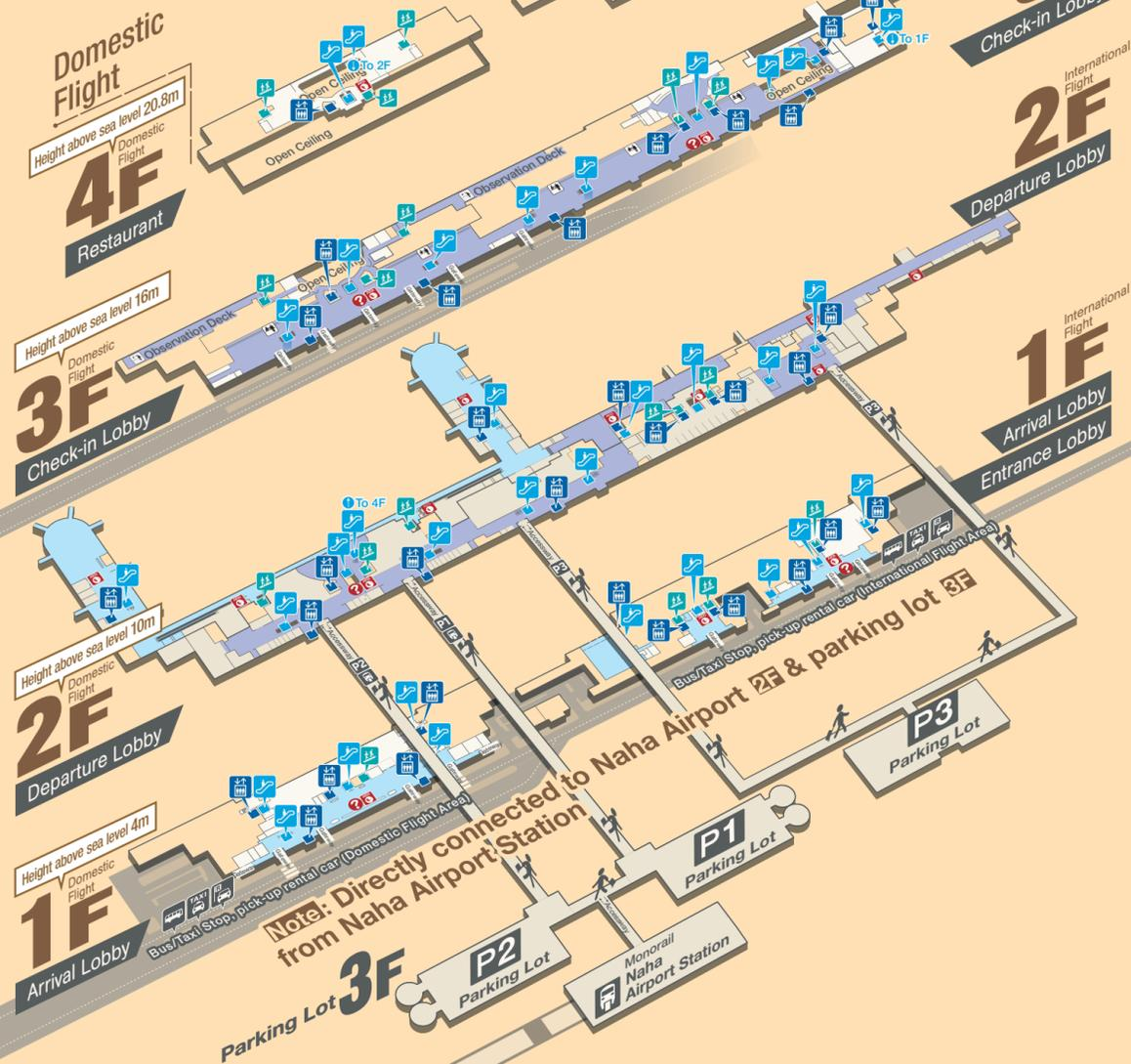
Facilities, service information guide



Floor Map (Evacuation Area)

Evacuation Area Notes ■ In case of Fire/Earthquake ■ In case of Tsunami

- | | | | |
|----------------------------------|----------------------------|--------------------------------|--------------------------------|
| Elevator | Escalator | Stairs | Accessway |
| Information | Monorail | P1 Multistory Parking Lot (P1) | P2 Multistory Parking Lot (P2) |
| Automated External Defibrillator | Taxi Stop | P3 Multistory Parking Lot (P3) | |
| Check-in Counter | Bus Stop | | |
| Observation Deck | Rental Car Pick-up Service | | |



Floor Map

